

## **Think**Hub...

#### **IDEATE. COLLABORATE. INNOVATE.**

Discover the powerful collaboration software that is transforming the way people communicate. ThinkHub is a digitalized, multitouch collaboration tool that consolidates all the moving pieces of teamwork: the devices, applications, people, ideas, and content that are critical to achieving great work.

Do great things with ThinkHub.

ThinkHubased BYOD COLLABORATION SOFTWARE

ViewHub...
BYOD
PRESENTATION
SOFTWARE

AirConnect.

BYOD

CONNECTION

SOFTWARE



#### **HOW ARE PEOPLE USING THINKHUB SOLUTIONS?**













**Digital Screens** 

2

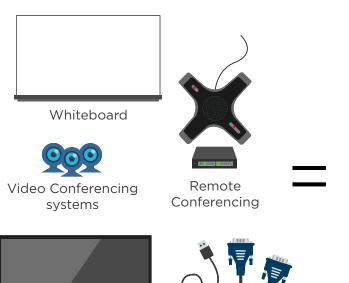






ONE TOTAL SOLUTION TO SIMPLIFY ALL SYSTEMS

ThinkHub is a software-based solution that has the power to replace all the hardware that we associate collaboration systems with today.





TIV

**Device Input Cables** 



#### DIGITAL CANVAS

- Expands 20x the surface area of the physical touchscreen
- Grid and Canvas Key provide visual cues to help you navigate the digital space
- Draw directly on the Canvas for digital whiteboarding sessions
- Pinch-zoom to visualize or focus on specific content

#### **UNLIMITED CONTENT AND DEVICES**

- No cap on the amount of content or number of devices that you can share to the ThinkHub Canvas
- Share and upload content from a USB on-the-fly, or select from network drive and/or cloud server
- Drag and drop, pinch-zoom content and device windows
- Supports all iOS, OS, Windows, Android, and Linux device sharing
- Supports T1V TouchControl™ control devices from the ThinkHub Canvas

#### **BUILT-IN COLLABORATION TOOLSET**

ThinkHub is designed to work with the many ways you think and collaborate. That's why we've created different tools to support different kinds of thinking and collaborating.



#### **Annotation Toolset**

Annotation tools are available for all content shared to the ThinkHub Canvas. This includes images, videos, PDFs, devices, Notes, Sketches, and Web Browser windows. You can even annotate the ThinkHub Canvas itself. You'll have the ability to draw, erase, snapshot, email, and/or print out content on the ThinkHub Canvas.



#### Notes

Tap to type information. Change background colors to categorize content/information.



#### Sketches

Tap to draw or sketch freehand. Select pen color and weight.



#### **Multitouch Web Browser**

Supports multitouch web sites, open multiple browser windows at the same time, with access to full annotation toolset.

Studies indicate that the average employee saves

81 minutes per week using his/her own device.

Source: Inc. Magazine



#### **BYOD**

- Unlimited number of devices can connect to ThinkHub's digital canvas wirelessly + simultaneously
- No external hardware required for ThinkHub device sharing
- All of these operating systems can also be connected through hardline inputs



3

### **Think**Hub...

#### **SCALABILITY + FLEXIBILITY**

- ThinkHub solutions are highly scalable to fit environments ranging from small (four to six person) huddle spaces to 50+ seated demonstration / large presentation rooms.
- ThinkHub solutions range from a single panel 55" touchscreen up to a 24' wide wall.
  - Classrooms
  - Boardrooms
  - Design centers
  - Innovation labs
  - Corporate offices
  - Demo centers

- Medical offices
- Training centers
- Operating rooms
- Corporate lobbies
- Team spaces
- Executive offices
- Briefing centers
- Community spaces
- Libraries
- Huddle spaces
- Research centers







#### **EFFICIENCY + PRODUCTIVITY**

- Large digital Canvas to showcase images, videos, presentations in one place
- Select and upload content from a USB, network drive and/or cloud server
- Wireless device sharing across an unlimited number of Mac, iOS, Windows, Android, and Linux devices
- Annotation tools to make quick edits and share with the team (including ability to annotate on live streams)
- Digital whiteboarding capabilities

4

 Data persistence - save Sessions to resume at a later date (all data will be stored as you saved it)



TIV

#### THINKHUB MULTISITE



For remote collaboration sessions from ThinkHub device to ThinkHub device.

- Real-time, remote collaboration Sessions
- Session sharing across the entire organization
- Shared network folders and content
- Any site can utilize any display configuration
- Two MultiSite Network options:
  - MultiSite Enterprise
    - Uses client network only
    - Includes server within client firewall
  - MultiSite SMB
    - Utilizes T1V cloud-based server
    - T1V handles relay support
    - Support for multiple networks
- Supports up to 10 ThinkHub MultiSite locations

#### **ADDITIONAL OPTIONS**

#### These additional options are available upon request\*:

- Dynamically configurable workspace that can be customized for multiple use cases, with multiple content windows
- Hardline inputs: up to 4 per ThinkHub device
- ADA support
- Multilingual capabilities
- Cloud-based storage
- Crestron / AMX Control Configuration
- Meeting Room Analytics (see page 10)

#### THINKHUB VIDEOCONFERENCING



Videoconferencing for ThinkHub is designed to work with the systems you already have in place.

- Compatible with all hardware-based videoconferencing equipment, such as Cisco, Polycom, etc...
- One-time setup and configuration fee
- VC Add-On is available for ThinkHub and ThinkHub MultiSite
- Option for built-in videoconferencing technology, which works via the T1V AirConnect App, and supports any web-based VC apps your team uses

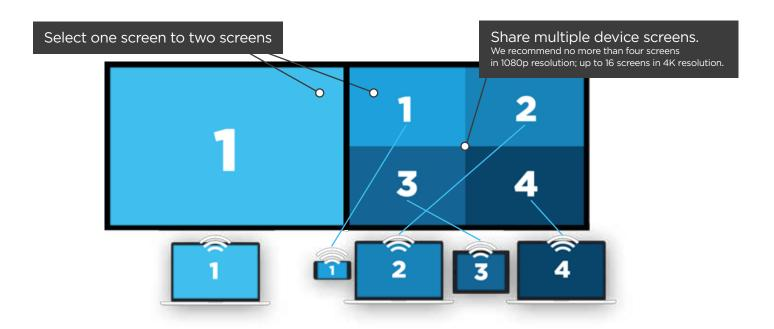
#### **SOFTWARE AS A SERVICE**

- ThinkHub has an annual license and support fee ThinkHub does not charge per user; licenses are available by ThinkHub device
- ThinkHub offers a range of storage options: local, embedded hard drive, enterprise network or cloud
- Software that is compatible with top touchscreen manufacturers
- T1V Support comes with all ThinkHub solutions
  - Phone and Email support 8am 10pm EST, M-F (additional support available after hours and on weekends)
  - 24/7 Remote Monitoring
  - Free upgrades to licensed software



<sup>\*</sup>additional fees may apply





#### WHAT IS VIEWHUB?

ViewHub enables users to share content wirelessly from device screens onto a single display for seamless group meetings. There are multiple configurations available based on your needs, with the option to connect hardline inputs for facilities with strict security requirements.

ViewHub is BYOD-friendly - meaning your team can tap into the power of ViewHub from any device in the room (laptops, tablets, smartphones, you name it...).

ViewHub is ideal for presentations, or meetings that require teams to view multiple pieces of content at once.

#### **HOW DOES IT WORK?**

Connect to ViewHub directly from your device - the software will automatically display your device screen to the shared display. Depending on the number of devices connected at the same time, ViewHub will reconfigure the screen to allow viewers to see the device screen of every connected device. If just a single device is connected to ViewHub, that device will take up the entire screen.

So instead of hovering around an individual screen or switching the view of a shared screen, ViewHub allows you to see everything, all at once.

To remove your device screen, simply disconnect from ViewHub on your own device.

#### **HOW MANY DEVICES CAN I CONNECT TO VIEWHUB?**

We recommend no more than four screens in 1080p resolution; up to 16 screens in 4K resolution. However, depending on your hardware requirements, we can expand the number of available connections based on your needs.



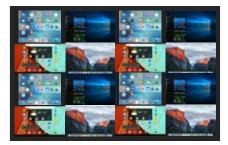
One Device



**Two Devices** 



**Four Devices** 



Sixteen Devices

#### WHAT SCREEN SIZE CAN I USE TO RUN VIEWHUB?

ViewHub is available in all shapes and sizes: we offer a great deal of flexibility in this regard. Choose from one of our standard sizes (32", 40", 46", 55", 80" 84", 3-Panel, 6-Panel) or work with us to customize the solution that's right for your space. Larger, custom sizes are also available.

#### **VIEWHUB QUICK FACTS**

- Screen mirroring / presentation solution
- AirConnect app for Windows, Mac, iOS, Android, Linux (same app to connect to ThinkHub)
- Supports AirPlay on any network
- Access and Authentication Control
- Integrates with AV Control Panels
- Centralized Management Console via T1V CMS
- Supports four simultaneous device streams at 1080p at 30fps
- Supports sixteen simultaneous device streams at 4K resolution at 30fps
- Application Window Sharing
- Unlimited Multi-Screen Support





AirConnect is a mobile application that enables wireless device sharing to ThinkHub or ViewHub from a user's laptop, tablet, or smartphone. This is a mirroring technology that allows the user to share anything on their screen to a window on the ThinkHub Canvas, or directly to ViewHub.

- Supports Mac OS, iOS, Windows, Android, and Linux devices
- ThinkHub and laptops can be on different subnets within your network
- For wireless screen mirroring, one ThinkHub can receive multiple connections using a single name
- Available for free download to all ThinkHub / ViewHub customers



#### **AIRCONNECT FEATURES + BENEFITS**

#### **TouchControl™**

Available through T1V's AirConnect app, T1V TouchControl provides users the ability to control Windows, Mac, and Android laptops from the ThinkHub touchscreen. These devices can be connected wirelessly or with hardline inputs.

#### **AirConnect View™**

Allows users to view the ThinkHub Canvas or ViewHub Display. Useful when a remote user is participating in a ThinkHub/ViewHub Session and wants to view the ThinkHub Canvas/ViewHub Display.

#### AirConnect VC™

Allows users to videoconference with active ThinkHub/ViewHub Sessions. When the user selects the 'VC' button within the AirConnect App, the user will appear on the ThinkHub Canvas within a device window. User will still have view access to ThinkHub Canvas.

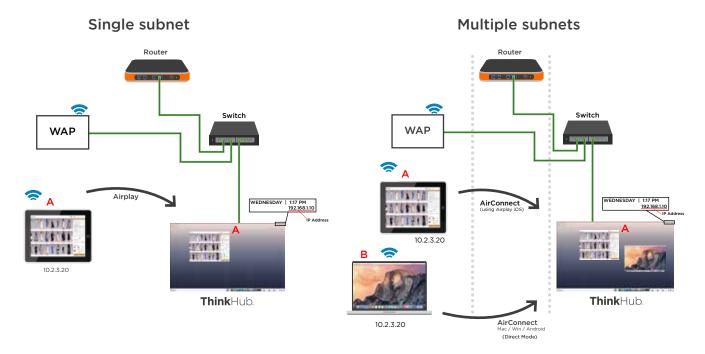
#### AirConnect Files™

Provides users the ability to move files directly between the ThinkHub Canvas and laptops / mobile devices. Users will also be able to save the ThinkHub Session directly to their laptop or mobile device. This will allow a user to securely carry their ThinkHub Session with them and resume the Session on a different ThinkHub device without using a network/cloud file server.

8 **T1**\

#### **DIRECT MODE**

- Compatible with a single subnet and/or multiple subnets
- Use Direct Mode if...
  - the ThinkHub/ViewHub device and all user devices are on the same network



#### **WORLD MODE**

- Developed for environments where Direct Mode is not possible (due to network architecture or security constraints)
- Use World Mode if...
  - ThinkHub is on the corporate network but you want to allow users on the corporate guest network to mirror their screen to the ThinkHub/ViewHub device.
  - ThinkHub/ViewHub is on your internal corporate network and a laptop user wants to mirror their screen from outside your network AirConnect supports this capability from anywhere in the world, even from a cellular network.
  - ThinkHub/ViewHub is located on a separate isolated VLAN and employees want to mirror their laptop from the corporate network (even remote users working from home).

#### **MEETING ROOM ANALYTICS**

Track activity in your meeting rooms and discover where your team is most productive. This cloud-based reporting module enables you to gather insights on ThinkHub and ViewHub usage, including peak hours, device connectivity, and more. Your dashboard will collect metrics on what matters to you most and give you the ability to create reporting on your organization's meeting room activity.

MEETING ROOM METRIC	<b>Think</b> Hub.	<b>View</b> Hub.
Total Available Rooms by Day/Week	<b>✓</b>	✓
Total Active Rooms by Day/Week	✓	✓
System Active Hours by Room/Day/Week	✓	✓
Most/Least Used Rooms	✓	✓
Device Connectivity - number/type of devices used by Room/Day/Week	✓	✓
Average System Active Hours per Meeting Session	✓	✓
Average System Touches per Meeting Session	✓	×
Built-in App Usage (Note, Sketch, Web Browser)	✓	×
Total ThinkHub Canvases Created by Day/Week/Month	✓	×
Total ThinkHub Canvases Saved by Day/Week/Month	✓	×
Total ThinkHub Canvases Emailed by Day/Week/Month	✓	×

TIV

10

# CONTACT T1V SALES

**FOR A DEMO TODAY** 

SALES@T1V.COM +1 704.594.1610

















in

© 2016 T1V, Inc. All Rights Reserved.